

# SPECIFICATION

### Product Name: Battery Thermal Runaway Monitoring Sensor

Item No.: ATRS-1021

Version: V0.2(Preliminary)

Date: Sept. 25th, 2021

## **Revision**

No.	Version	Content	Date
1	V0.1	Preliminary Version	2021/8/12
2	V0.2	Expand CO2 measurement range; add CAN information	2021/9/25



## **Battery Thermal Runaway Monitoring Sensor**

## ATRS1021



#### **Applications**

- Safety Early Warning and Monitoring of Lithium-Ion Battery Thermal Runaway in New Energy Vehicles
- Safety Early Warning and Monitoring of Energy Storage Power Station

#### Description

ATRS-1000 series sensors can effectively monitor CO<sub>2</sub>+CO released before the thermal runaway trigger of lithiumion batteries, as well as temperature and pressure, and transmit the measurement signal via CAN communication to new energy battery management system (BMS), to formulate safer early warning strategies. Cubic has mastered a variety of gas sensing and detection technologies. In view of the performance requirements of sensors for thermal runaway monitoring, such as fast response time, accurate measurement, less cross interference, long service life and low power consumption, Cubic innovatively combines non-dispersive infrared (NDIR) spectroscopy and MEMS metal oxide semiconductor technology (MO<sub>x</sub>), an integrated sensor solution integrating a variety of core sensor technologies is introduced, which can effectively and accurately measure combustible gas.

#### **Features**

- Adopting non-dispersive infrared (NDIR) spectroscopy technology with independent intellectual property rights:
  - a. The accuracy for CO<sub>2</sub> can reach  $\pm$  (50ppm + 5% reading) in the range of 0-10000ppm
  - b. Response time T90<15s
  - c. No gas cross interference
  - d. Super low power consumption mode, working current can reach µA level
  - e. Lifetime up to 15 years
- Fully self-developed MEMS metal oxide semiconductor (MO<sub>x</sub>) technology and electronic nose technology is utilized to ensure high-selectivity on CO measurement:
  - a. Anti-interference to temperature and humidity
  - b. Stable measurement signal output
- c. The sensor measurement range can be expanded to variety of gases depending on vehicle manufacturer's battery thermal runaway research
- d. with organosilicon gas anti-corrosion characteristics, MO<sub>X</sub>CO sensor service time is more than 15 years
- Vehicle-level circuit design can be suitable to the harsh vehicle environment
- CAN real-time communication; protection rate can reach IP65

#### **Working Principle**

#### Non-dispersive Infrared (NDIR) Spectroscopy Technology

The gas to be measured produces strong absorption of infrared at a particular wavelength, and according to Lambert-Bill's law, spectrum absorption has high correlation with gas concentration, commonly referred to as non-dispersive infrared (NDIR) technology. The infrared light source radiates infrared light, and the infrared light passes through the measured gas in the optical path and the narrow band filter, then reaches the infrared detector. By measuring the intensity of the infrared light entering the infrared detector, the concentration of the measured gas can be calculated. The basic principle and structure of the sensor are shown in the figure 1 below:

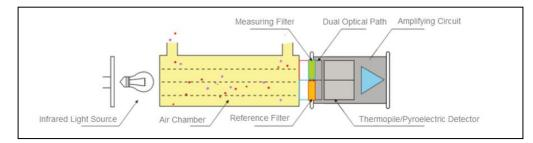


Figure 1 Non-dispersive Infrared (NDIR) Technology

Compared with electrochemical, catalytic combustion, solid electrolyte, semiconductor gas sensor technology, NDIR sensor has the following advantages: good selectivity, anti-aging against harmful gas poisoning, fast response, good stability, high signal-to-noise ratio.

#### Metal Oxide Semiconductor (MO<sub>x</sub>)Technology

The  $MO_X$  technology detection principle is that under certain temperature, the measured gas reaches the surface of the metal oxide semiconductor gas-sensitive material and chemically reacts with the oxygen on the surface of the metal oxide semiconductor along with charge transfer, which in turn causes a change in the resistance of the metal oxide semiconductor. By measuring the change in the resistance of the oxide semiconductor. By measuring the change in the resistance of the oxide semiconductor. The basic principle is shown in figure 2 below:

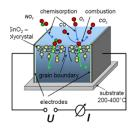


Figure 2 Metal Oxide Semiconductor (MO<sub>X</sub>)Technology

Metal oxide semiconductor gas sensitive sensors use Micro-Electro-Mechanical System technology (MEMS) film-forming process to accumulate metal oxide sensitive layers on the ceramic substrate, using platinum resistors under sensitive layers (which can be heated and for temperature measuring) as heaters, and diodes as temperature measuring elements. At present, the sensor based on the "sandwich" structure can realize the compatibility and processing of MEMS process, and solve the problems of poor compatibility, and complex device structure of traditional solid electrolyte gas sensor.

#### **Specifications**

ATRS1000 Series Sensor Specification					
Operating Principle	CO <sub>2</sub> : Non-dispersive Infrared Spectroscopy Technology (NDIR) CO: Metal oxide semiconductor technology (MOX) PM: Light Scattering Temperature: Thermistor(NTC) Pressure: MEMS				
Measurement Type	CO <sub>2</sub> , CO/HC/H2, PM, Temperature, Pressure				
Measurement Range	CO <sub>2</sub> : 0ppm-10000ppm(can display to 60000ppm) CO: 0-1000ppm(can display to 3000ppm) PM: 0-5mg/m <sup>3</sup> Temperature: -40°C~125°C Pressure: 80kPa~120kPa				
Resolution	CO2 /CO/HC/H2: 1ppm; PM:1ug/m³; P : 0.1kPa; T : 0.1				
Working Condition	-40°C~+85°C; 0~99%RH (non-condensing)				
Storage Condition	-40°C~+95°C; 0~99%RH (non-condensing)				
Accuracy	CO <sub>2</sub> :± (50ppm+5%reading) CO: ±40ppm or ±30% reading, larger value as criteria. PM : 100µg/m <sup>3</sup> : ±15µg/m <sup>3</sup> ; > 100µg/m <sup>3</sup> : ±15% reading Temperature: ±2°C, Pressure: ±0.1kPa				
Response time	T90<15s				
Data Refresh	≤1s				
Power supply	9~16VDC, standard voltage +12VDC				
Working current	≤150mA @+12VDC( low power consumption mode can be activated, 24hrs on-line monitoring supportive)				
Standby current	<100uA (sleep mode)				
Dimensions	W72mm*H69mm*D33.8mm				
Signal Output <sup>®</sup>	CAN/LIN/UART				
Design Lifetime	>15 years				

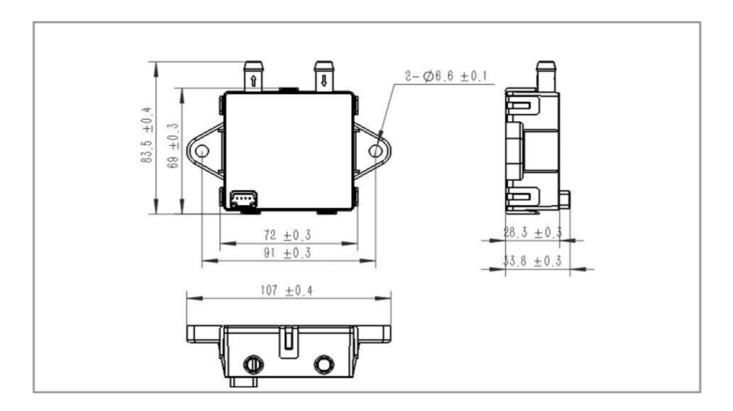
Note:

①: Sensor CO₂ measurement accuracy is based on -20°C ~60°C temperature range and 0~5000ppm concentration range; for 5000ppm~10000ppm concentration range, accuracy is ± (10% +100ppm)

- ②: Sensor pressure measurement accuracy is based on 0℃~85℃ temperature range and 60kPa~165kPa pressure range, for other working condition range, accuracy is ±2kPa
- ③: Sensor output temperature is sensor's internal temperature, not environment temperature
- (a): Sensor default communication is CAN, other communication protocol can be customized

#### **Product Dimensions and Connector**

#### 1. Dimensions (Unit mm, tolerance as below shown)



#### 2. Pin Definition

Pin	Name	Description
1	Power	Power Input (+12V)
2	CAN_H	CAN High
3	CAN_L	CAN Low
4	GND	Power Output (Ground)

#### 3. Connector Specification

Item	Part Number	Pitch	Recommendation Manufacturer
Matching Connector	C- 1473672- 1	2.2 mm	TE

#### **CAN Communication**

#### 1. CAN Communication

Name	Parameter
CAN Interface	CAN ISO
CAN Version	2.0a
CAN Baud rate	125k
CAN ID	0x020

#### **After-Sales Services and Consultancy**

Cubic Sensor and Instrument Co.,Ltd. Tel: +86 (0)27 81628827 Fax: +86 (0)27 81628821 Add: Fenghuang No.3 Road, Fenghuang Industrial Park, Eastlake Hi-tech Development Zone, Wuhan 430205, China E-mail: info@gassensor.com.cn